

DG DUURZAME MOBILITEIT EN SPOORBELEID DG POLITIQUE DE MOBILITÉ DURABLE ET FERROVIAIRE



"As Is" Federal subsidy scheme

WG 3 Support Mechanisms – 24/09/2020

Background & figures

Overview

✓Level playing field

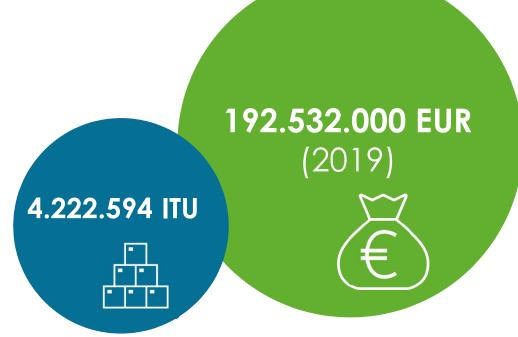
- ✓Financial support = cost effectiveness
- ✓Direct grant



Background & figures

Combined transport

- ✓ Since 2005
- Extra costs: handlings in terminals, short distances...



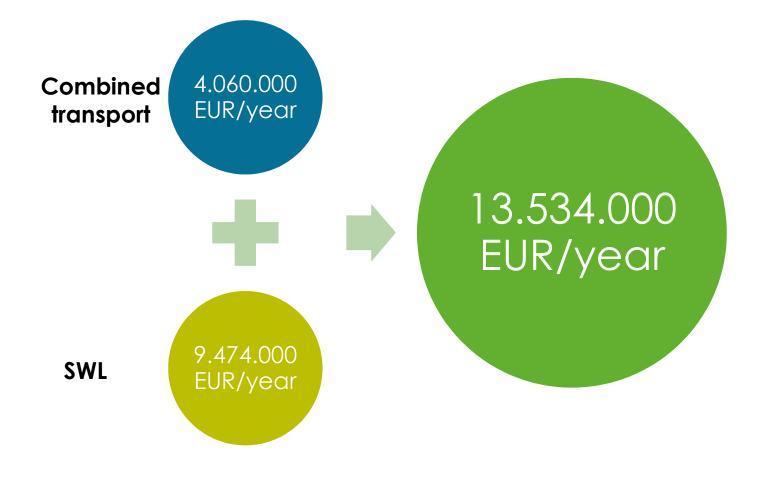
Background & figures

Single wagon load

- ✓ Since 2013
- Extra costs: first/last mile, staff, shunting locomotives...



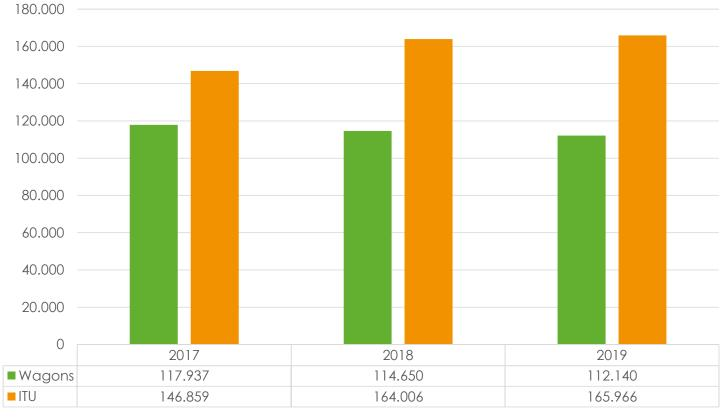
Scheme 2017/2020 – Key facts



5

Scheme 2017/2020 – Key facts

Evolution volumes



[■]Wagons ■ITU

Scheme 2017/2020 – Key facts

Prolongation for the period 01/01/2021 to 31/12/2021 (COM decision 11/09/2020 - SA.57556)



Scheme 2017/2020 – Principles

Framework

Community guidelines on State aid for railway undertakings (2008/C 184/07) Eligible costs

Necessity and proportionality of the aid (30 % of the total cost of rail transport)

Program law of 22 December 2008, as amended by the law of 5 May 2017 SWL

Royal Decree of 15 July 2009, as amended by the law of 5 May 2017 Combined transport

Principles

Fixed annual budget

Beneficiaries: "who bears the financial burden"

Single wagon load

- Beneficiaries: intermodal operators
- Grant/kilometer in Belgium 0,57 EUR/km
- Grant/wagon
- Grants conditions
 - Consignment letter
 - Only one grant/wagon => single application
 - Grants allocated/quarter, at any time
 - Max. 25 % annual budget/quarter
 - Threshold 30% eligible costs (see Community guidelines)

Year	EUR/wagon
2017	€ 80,32
2018	€ 82,63
2019	€ 84,48

Combined transport

Beneficiaries: railway undertakings

Inland ITU transport

Between two transshipments facilities or two nodal points in Belgium

> 51 km

ITU bundling with international links

Grant according to the formula

([€/km] x ITU Km) + [fixed rate for handling]

Year	EUR/ITU
2017	€ 27,65
2018	€ 24,76
2019	€ 24,46

10

ITU transport between ports

Block trains

> 51 km

Grant according to the formula

([€/km*] x ITU Km) + [fixed rate for handling*]

(*different amount than inland ITU transport)

Grants allocated/quarter, at any time

Max. 25 % annual budget/quarter > prorata for the remain of the year

Threshold 30% eligible costs (see Community guidelines)

11

Competition with inland waterways (combined transport)

- Advisory committee (Federal & regions)
- Prevents distortion of competition
- Mechanism
 - 50% of the grant if the awarded service causes no diversion of existing inland WW offer
 - No grant if there is a diversion of existing inland WW offer



Questions to the floor

We are happy to hear about

your experience with the current scheme and abroad?

your expectations toward a new scheme?





DG DUURZAME MOBILITEIT EN SPOORBELEID DG POLITIQUE DE MOBILITÉ DURABLE ET FERROVIAIRE



Thank you for your attention

f 🕥 in 🞯 🖸 | www.mobilit.belgium.be